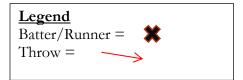
TYLER SPARTANS CUT-OFFS & RELAYS



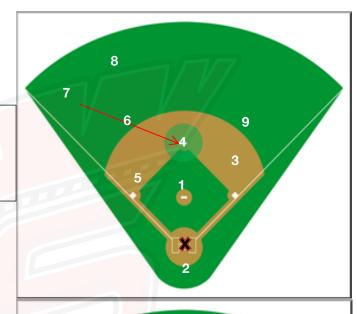
CM



No Runners On-Base

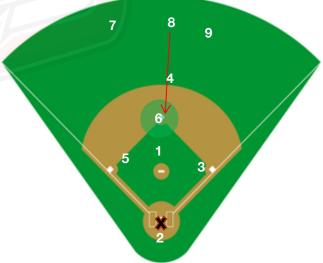
Single to LF

- SS lineup/relay to 2nd base.
- 1B & RF backing up throw.

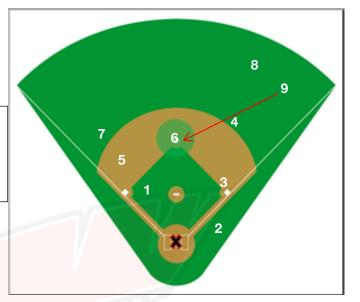


Single to CF

• SS or 2B lineup/relay to 2nd base.



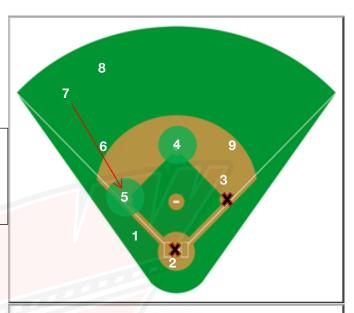
- 2B lineup/relay to 2nd base.
- 3B & LF backing up throw.

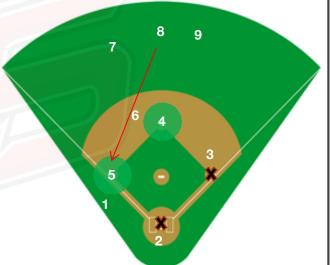


Runner on 1st Base

Single to LF

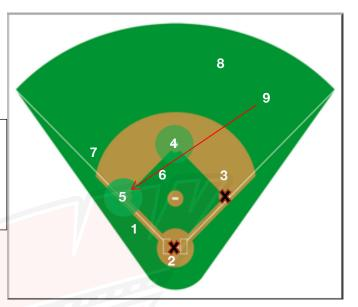
- SS lineup/relay to 3rd base.
- Pitcher backing up throw.





- SS lineup/relay to 3rd base.
- Pitcher backing up throw.

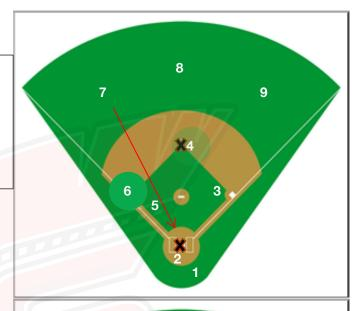
- SS lineup/relay to 3rd base. Cut of grass
- Pitcher backing up throw.



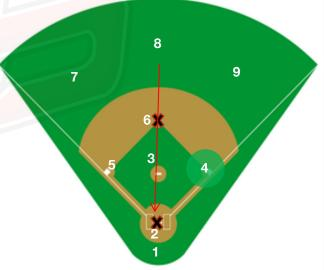
Runner on 2nd Base

Single to LF

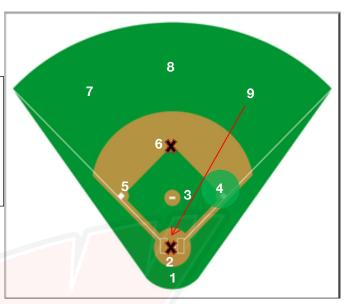
- 3B cut-off/relay, sink down towards home plate. 3B be ready to cut off ball and throw to 2nd to catch trail runner/batter.
- SS cover 3rd base.



- 1B cut-off/relay. Relay to home or cut off an offline throw. If the run is going to score easily, cut off ball and look to get trail runner/batter.
- 2B cover 1st base.



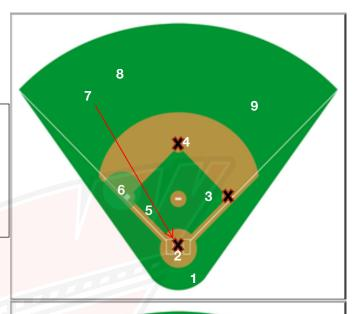
- 1B cut-off/relay. Relay to home or cut off an offline throw. If the run is going to score easily, cut off ball and look to get trail runner/batter.
- 2B cover 1st base.



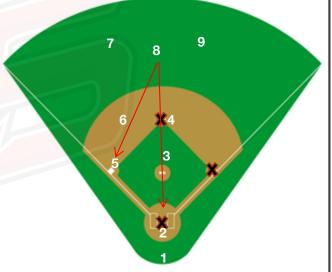
Runner on 1st & 2nd Base

Single to LF

- 3B cut-off/relay, sink down towards home plate. 3B be ready to cut off ball and throw to 2nd to catch trail runner/batter.
- SS to 3rd base.



- 1B cut-off/relay to home, SS cutoff/relay to 3B
- CF has the option to throw to home or 3B, depending on the speed of runners and timing of the play.
- 1B cut-off/relay ready to reroute the ball to 3rd base or 2nd base.



- 1B cut-off/relay to home. SS cut-off/relay to 3B
- RF has option to throw to home or 3B depending on speed of runners and timing of the play

